PARTICIPATION IN LIFELONG LEARNING



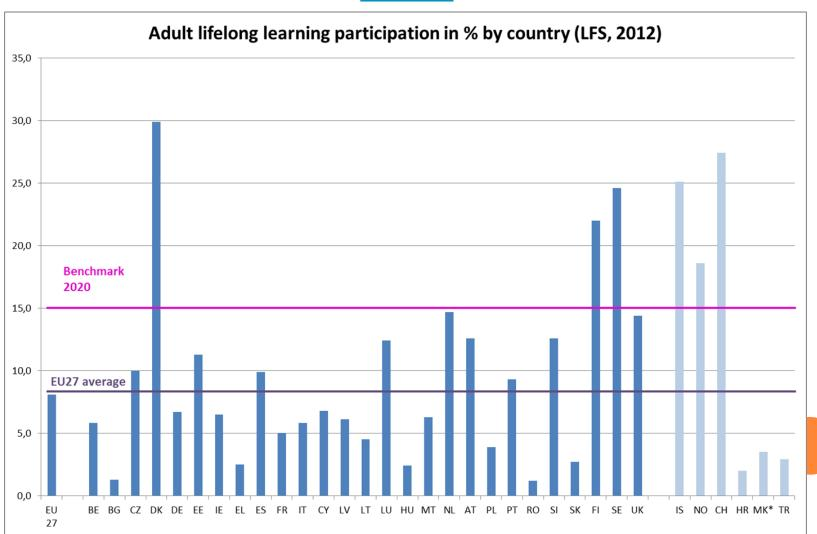
POLICY CONTEXT

Europe 2020

ET 2020

- ❖A European strategy for smart, sustainable and inclusive growth
- Making LLL and mobility a reality
- ❖E&T quality and efficiency
- Equity, social cohesion, active citizenship
- Entrepreneurship, creativity and innovation







DISPARITIES BETWEEN EU REGIONS

ADULT PARTICIPATION IN LLL

Legend

%

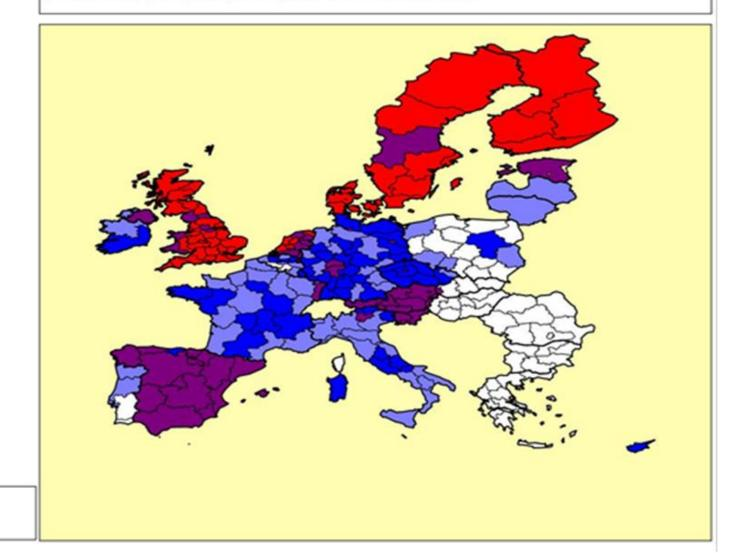


2.4 - 3.7

4.9 - 9.1

9.1 - 19.1

Life-long learning - participation of adults aged 25-64 in education and training

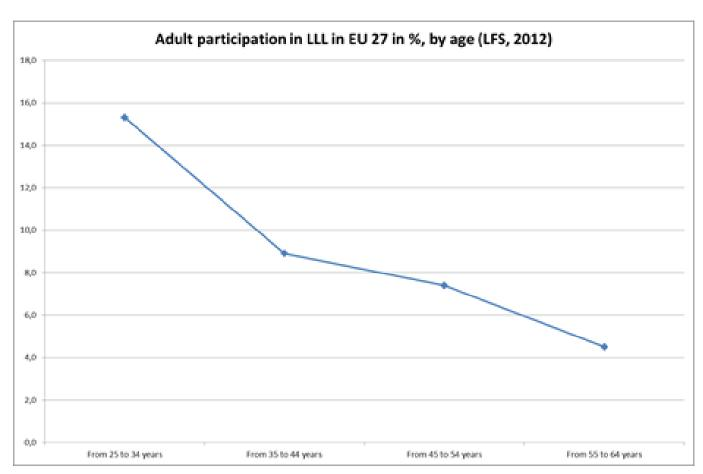




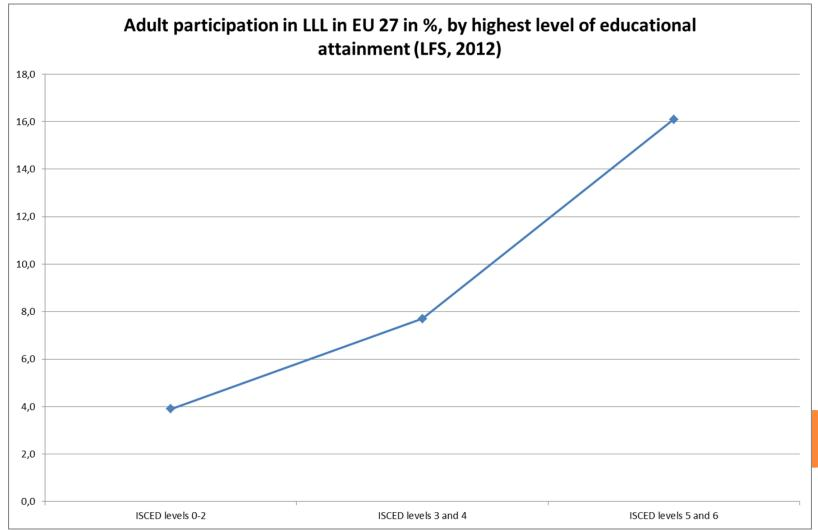
Data source: Eurostat Table: ifst_r_lfsd2pll1() EuroGeographics for the administrative boundaries



PAR'







Lifelong learning participation of adults with highest educational attainment ISCED 5-6, in % by country (LFS, 2012)

